

Deter pigeons from landing, roosting and nesting with DEPIGEONAL®; ideal for cornices, window ledges, louvers, terraces, rooftops, columns, sculptures and more.

### MAIN FEATURES:

- Economical
- Ready to use
- Stainless steel spikes, quality spring 1 800 N/mm<sup>2</sup>
- Several models available
- · Polycarbonate support, mass UV-stabilised and 100% virgin polycarbonate base
- Anti-UV treated and anti-fungal silicone SELFIXING® 280 ml

# TECHNICAL DATAS: ULTRA 4

- 3 units for 1 linear meter
- Size of unit : lenght. 33,7 x width 15,5 x height 12cm.
- Mass UV-stabilised and 100% virgin polycarbonate base (thermal résistance -100°C to +120°C)
- 24 spikes in 2 rows, so 72 spikes per meter.
- Stainless steel 302 grade or Steelinox®+Ø 1,4mm spikes.
- The cells and the grained appearance under the poycarbonate base, ensure better adhesion of the bonding surface.
- Orifices on strips : for screwing or nailing
- Width protected : 15,5cm to 20,5cm.
- Protection : pigeons, crows, magpies, gulls, ravens, wood pigeons, seagulls.

## PACKAGING:

- 40 linear meter, so 120 units.
- Packaging dimensions : 60x 40x 40cm box for 8,8 kg.

# DEPIGEONAL<sup>®</sup> RECOMMENDATIONS:

- On large surfaces, protect the perimeter well and leave a maximum of 5 cm between any two units.
- Never use this product on greasy or damp surfaces, or where the ambient temperature is below 5°C.
  Never apply on areas which are (or will be) treated with waterproof. In general, check the compatibility
- Never apply on areas which are (or will be) treated with waterproof. between the products you use with our deterrent technique.
- Adhesive : We recommend our SELFIXING<sup>®</sup> silicone adhesive, witch is specially suited to use with DEPIGEONAL<sup>®</sup>.
- **Cleaning :** To optimise the preparation of surfaces and to obtain a better garanty, cleaning with our professional cleaner SELCLEANING<sup>®</sup>.

#### Guarantee : Refer to our website.

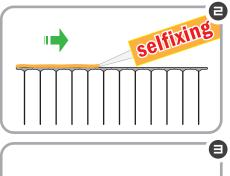
#### APPLICATION:

- DEPIGEONAL<sup>®</sup> can be applied to any surface (stone, wood, zinc, concrete, and more) with silicone, screws or nail.
- Before application the surface must be clean, dry, sound and solid.

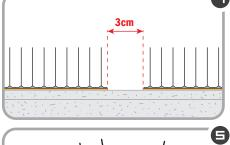
#### INSTRUCTIONS FOR USE:

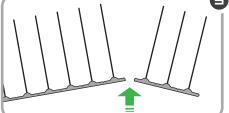
- Once in the caulk gun, with a pair of scissors, cut off the tip of the silicone cartridge.
- Apply the SELFIXING® silicone in an even line undermeath the base as shown in the figure.
- Press DEPIGEONAL® in place on the edge of surface to be protected. The SELFIXING® silicone should emerge through the triangular shaped holes on the base.
- DEPIGEONAL®'s length allows for easy application : use 3 units per meter. It is easy to snap.
   DEPIGEONAL® down to size at the appropriate line G

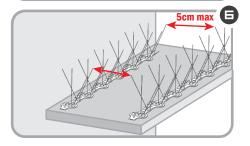












# ECOPIC

ZAE DU MOULIN 12 RUE DU MEUNIER 95700 ROI55Y EN FRANCE 
 PHONE:
 +33.1.73.27.20.40

 FAX:
 +33.1.30.11.24.55

 EMAIL:
 ECOPIC @ECOPIC.COM

WWW.ECOPIC.COM

5A5 AU CAPITAL DE 140 0006 401 788 120 RC5 PONTOISE 51RET 401 788 120 00046 APE 4690 Z TVA FR 80 401 788 120